

S2SS Program Overview

Program Summary

- Safe 2 Say Something is an anonymous reporting system that is launching in all Pennsylvania schools
- Safe 2 Say Something helps students recognize and report at-risk behavior
- Students and adults can submit tips through the Safe 2 Say app, website or 24/7 crisis hotline
- All tips are received by certified crisis counselors and reported to the school district to act upon
- The school then investigates, assesses and intervenes (as needed)



Why Say Something?

In most cases of violence or harmful acts, there are warning signs or signals

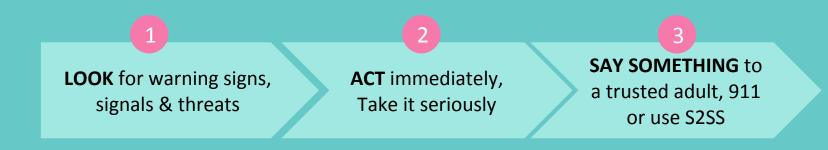
- 80% of school shooters tell someone of their violent plans. 69% tell more than one person
- Most mass shootings are planned for 6+ months
- Up to 70% of people who complete suicide tell someone their plans or give some other warning sign
- 37% of threats of violence, bullying, etc. are sent electronically.
 28% used social media

However – these signs and signals are often not reported because youth (and the adults around them) do <u>NOT</u>...

- Understand or know how to recognize signs and signals
- Believe a threat to be true because "they would never say it publicly if they meant it"
- Want to be labeled, stigmatized and/or possibly physically threatened as a "snitch"
- Want to be "that kid" or "that parent" saying something
- Feel comfortable calling 911 or talking to a trusted adult
- Know who to tell or "believe that nothing will be done to help"
- Just choose to ignore the sign or signal thinking someone else will say something – bystander effect₄



Encourages middle and high school youth (and the adults around them) to recognize warning signs and signals, especially within social media, from individuals who may be a threat to themselves or others and *Say Something* to a trusted adult, call 911 or use the S2SS <u>anonymous reporting system</u>



What types of things should I report?

 If it makes you uncomfortable, submit a tip. It will be up to your school to determine what the next steps are. Do you think someone is going to harm themselves? Did you see something scary that concerns you online? Submit this kind of thing.

S2SS – HOW does it work?



Step 1: Submit A tip is submitted by a student, staff member, or a member of our community using the App, Website, or Hotline



Step 2: Manage Tips are received by certified crisis counselors and reported to our school team for further evaluation



Step 3: Disposition The school team and/or Law Enforcement will assess and intervene as needed

DOWNLOAD THE APP ONTO YOUR PHONE OR MOBILE DEVICE

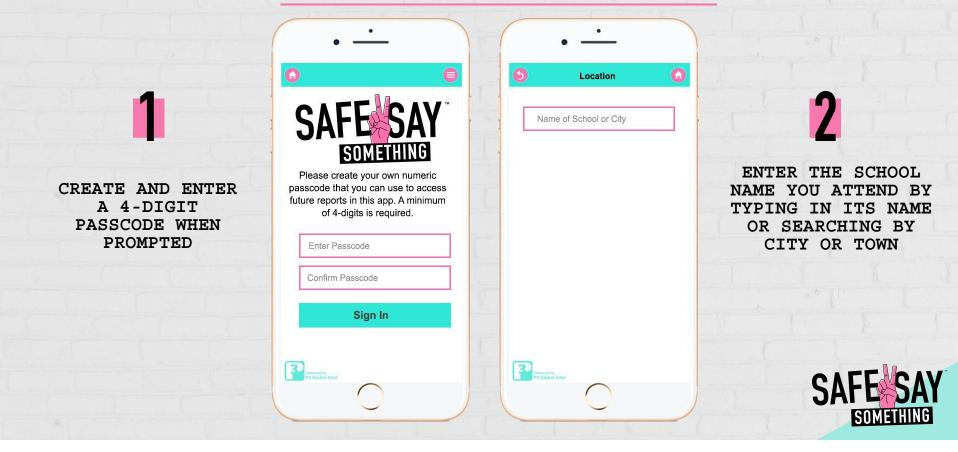






Search for "Safe2Say Something"





SAFE SAY

1. Select "Submit a Tip"	2. Select a "Concern"		3. Provide Details (Scrolling Down)	4. Attach Photos, Videos or Sound Files and Submit Tip
• •	•		•	• •
0	Select One		0	Year
SAFF	Abuse	0	Call 911 if this is an emergency.	Color
SOMETHING	Anger Issues	0		License Plate
Submit a Tip 🔿	Bullying	0		State
Call The Hotline 🌎	Depression	0		
What to Report 🕘	Fighting	0	Person Involved First Name	Description (any identifying marks, bumper stickers, company logos, etc.)
Review / Update Existing Tip 🌖	Reckless Behavior	0	Last Name	
Emergency Options	Social Isolation	0		Attachment Submit
Logout	Substance Abuse	0	Nickname	By submitting your information,
Bowweet by	Suicide Threats	0		you agree to the <u>Terms of Use</u> .

Chat 3000-M130

reporting. We've got it from here! If you have any other information that may be helpful, you can always add it to your report by coming back to this app or signing back in on a computer with your login info below.

You have successfully submitted your tip. Login often to check the status, view replies, or add information. You can follow up on this tip any time using any of the following methods:

Eollow-up Method #1 You can access this tip any time using the "Review/Update Existing Tip" menu on the main screen of this app.

> Follow-up Method #2 You can also login at safe2saypa.org using the credentials below. <u>Tip ID</u>: 3000-M130 Password: C9L3NN

AFTER YOU SUBMIT A TIP YOU WILL RECEIVE

Acknowledgement and thanks for submitting tip

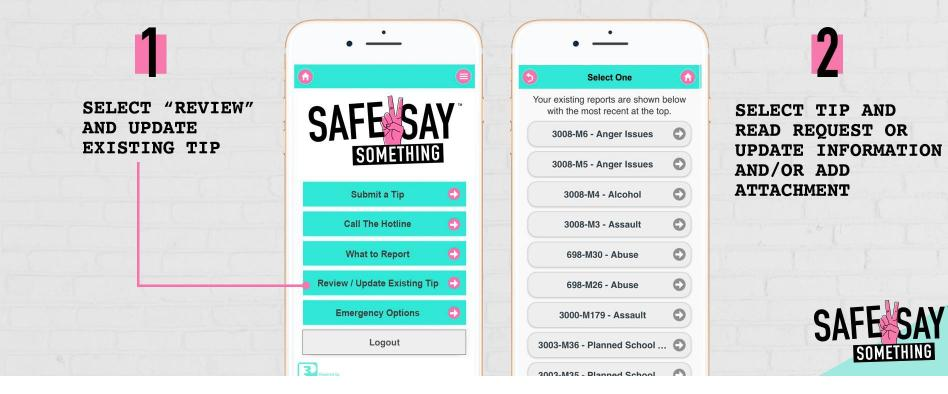
Statement on how to check the status, view replies or add more information to a submitted tip

TWO methods to check status, view replies or add information:

Via the app and the "review/update existing tip"

Via website by inputting the provided tip ID number

To Review / Update a Tip and 2-Way Anonymous Dialog





To Review / Update a Tip and 2-Way Anonymous Dialog

USE 2-WAY ANONYMOUS DIALOG BOX TO UPDATE TIP AND/OR ANSWER QUESTIONS

3

Chat 3000-M130

this tip any time using any of the following methods:

Follow-up Method #1 You can access this tip any time using the "Review/Update Existing Tip" menu on the main screen of this app.

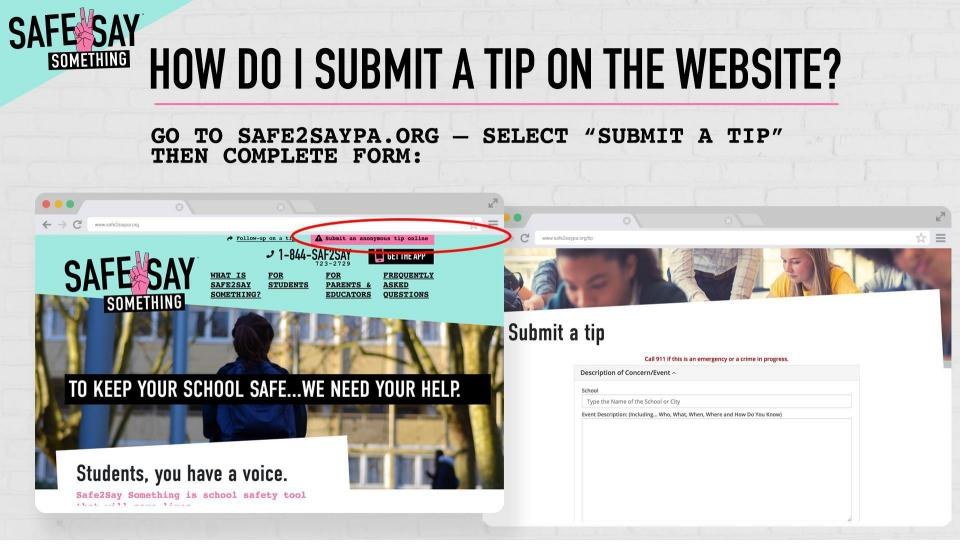
> Follow-up Method #2 You can also login at safe2saypa.org using the credentials below. <u>Tip ID</u>: 3000-M130 Password: C9L3NN

Safe2SaySomething 11:30 AM Could you tell me where Annie is now. I would like to help you.

You

Yes - she in outside in the quad waiting for first class to start

11:31 AM



New Tab	× +	
\leftrightarrow \rightarrow C Q		
ucfsd.net bookmarks	quick access, place your bookmarks here	on the bookmarks bar.
Safe2Say Website	>	
	*	
		Goode

Unionville-Chadds Ford students grades 6-12: You will find the website shortcut on your Chromebooks bookmark bar OR by visiting <u>www.ucfsd.org/safe2say</u>

HOW DO I SUBMIT A TIP ON THE WEBSITE?

ONCE SUBMITTED, YOU RECEIVE A TIP NUMBER / PASSWORD TO ALLOW YOU TO:

PROVIDE NEW AND/OR ADDITIONAL INFORMATION BY LOGGING IN ANONYMOUSLY



Submit a tip

Your information was submitted successfully. Use the credentials below to login and add additional information at any time. Also, please login often to see if any questions or messages have been left for you. Login through your browser on a PC, smart phone or other mobile devices.

Login Instructions <u>Website</u>: www.safe2saypa.org <u>Tip ID</u>: 3000-W190 <u>Password</u>: D2J2PP You may reach us by the following methods: <u>iOS</u> or to doi: disblic term Scie Scie

IOS or Android Mobile App: Safe2Say Mobile or PC Browser: www.p3tips.com

Important: Record the login information above somewhere safe. Thanks so much for caring and reporting. We've got it from here! If you have any other information that may be helpful, you can always add it to your report by signing back in with your login info below. Write it down, or take a screenshot so you don't forget it.



TO UPDATE TIP/RESPOND TO INQUIRY USING 2-WAY ANONYMOUS DIALOG

> C

SAFE

SOMETHING

Select "Follow-Up on a Tip" and enter tip ID # and password

TO KEEP YOUR SCHOOL SAFE...WE NEED YOUR HELP.

A Follow-up on a t

FOR

STUDENTS

WHAT IS

SAFE2SAY

SOMETHING?

KN K

Ibmit an anonymous tip online

GET THE APP

ASKED

FREQUENTLY

QUESTIONS

SAF2SAY

FOR

PARENTS &

EDUCATORS

Students, you have a voice.



Safe2Say Something is school safety tool



HOW DO I SUBMIT A TIP



CALL 1-844-SAF2SAY (1-844-723-2729)

AN ANALYST WILL ASK A SERIES OF QUESTIONS - SUCH AS:

Name of school you attend and its location
Description of situation, individuals involved
Location (as needed) and other details to assess the situation

B AT THE END OF THE CALL, YOU WILL RECEIVE A TIP NUMBER AND PASSWORD TO ALLOW YOU TO:

Login online or call back and provide new and/or additional information

View or listen to private messages requesting additional anonymous information from you

TO UPDATE TIP/RESPOND TO INQUIRY USING 2-WAY ANONYMOUS DIALOG

 $\leftarrow \rightarrow C'$

SAFE

SOMETHING

Go to safe2saypa.org Select "Follow-Up on Tip" and enter tip ID # and password

TO KEEP YOUR SCHOOL SAFE...WE NEED YOUR HELP.

A Follow-up on a t

FOR

STUDENTS

WHAT IS

SAFE2SAY

SOMETHING?

יצי ביי

bmit an anonymous tip online

GET THE APP

ASKED

FREQUENTLY

QUESTIONS

SAF2SAY

FOR

PARENTS &

EDUCATORS

Students, you have a voice.



Safe2Say Something is school safety tool

SUBMIT YOUR TIP ANONYMOUSLY





mobile app

1-844-SAF2SAY

Safe2SayPA.org

SUBMIT SECURE AND ANONYMOUS SAFETY CONCERNS 24/7, 365 DAYS A YEAR.





Please visit <u>www.ucfsd.org/safe2say</u> for more information